# The Irish Wolfhound A Form and Function Perspective



JUNE 25, 2011

& JUDGES SEMINAR

By Jocelyne Gagné,

STARKEEPER IRISH WOLFHOUNDS

CKC Conformation & Lure Coursing Judge

PRESENTATION FOR THE EIWC BREEDERS

- Look at the dogs lined up
- overall sighthound shape
- strong dog with graceful flowing lines
- Power & Balance





•Typical...great size, greyhound shape, power, strength

#### • Typical.... Strong though gracefully built





- Move the class
- Look for shape and balance on the move





• Cover plenty of ground... standing and on the move





• Examination.... Head, forequarters





Move over dog to hindquarters





 SIZE – not just height; also bone & substance







Hold their ground for examination..... COMMANDING APPEARANCE



#### **HISTORY & FUNCTION**

#### • GAZEHOUND HUNTER

• FUNCTION DETERMINES FORM



#### **Outline & balance**

- Overall shape -Greyhoundlike
- Smooth curves
- Length
- Strength
- Parts flow & fit together:
- Head & neck
- Forequarters
- Body
- Hindquarters



#### Size, Strength, Movement



- Great size
- Commanding appearance
- Large, tall
- Muscular, strong
- Movements easy and active
- Athletic

#### Temperament





- Confident
- Gentle & Trustworthy
- Discerning personality; gentle when stroked, fierce when provoked


#### HEADS


- IW expression
- Level planes
- Matching muzzle length to backskull
- Strong jaw
- Rough wiry hair
- Dark, oval eyes
- Rosed ears



#### Neck

- Long in proportion to body – balanced
- Strong; well muscled
- Arched and powerful
- Smooth transition to shoulder assembly





#### Head & Neck Carriage-Standing/Moving

- GOOD STRUCTURE:
- Length & Height
- Head held high
- BALANCE
- SMOOTH STRIDE
- Reach & drive
- Easy ; ground covering
- Head held level





#### Chest & Ribcage

- Depth & length of chest
- Long ribs & ribbed well back
- Deep chest required for heart and lung room
- Oval shape to facilitate gallop



#### Chest & Ribcage





- Chest very deep
- Breast wide
- Depth to elbow
- 2/3 length of underline
- Forechest
- Egg shaped
- Strong neck

#### Back & Loin

- Well ribbed back
- Good length
- Solid topline
- Typical shape
- Tuck up
- Flexible loin
- Rear legs on outsideovereaching






## Legs/Running Gear

- Room for heart & lung capacity (width)
- Elbows close to chest
- Legs set under bulge of shoulder muscle (well set under chest)
- Straight (not turn inwards or outwards)
- Strong running gear

#### Legs – Running Gear



- Straight legs/long legs
- Maximize stride
- Leg length balanced to shoulder/upper arm
- Daylight under dog
- Good bone
- Bladed bone
- Good muscle & ligament attachments

#### **Running Gear**



- Balanced angulation
- Good leg length
- Ground covering stride

#### Legs – Running Gear



- Pastern faults
- Straight but some flexibility in pastern
- Knuckling over serious fault – front breaks down
- Too loose sloppy action - inefficient
- Need resiliency strong carpal joints

#### **Running Gear**





- Front leg bears full weight
- Need strength and flexibility note pastern joint
- Feet carry large load need to be well shaped and cushioned – cat feet preferred

### Running Gear – Hind legs



- Matching long bone lengths
- Long,strong second thigh
- Good bend of stifle
- Low hocks
- Powerful quarters
- Front & rear angulation balanced

#### Front Assembly - Shoulder

- Angulation/Slant of bones
- Size of angles
- Bone lengths especially upper arm
- Front carries 60% of body weight



#### The Sighthound Shoulder



- Coursing function running hound
- Shoulder angulation
- Angles sufficient for both speed and endurance – moderation
- Balance is essential for efficiency

#### SHOULDERS

- Trot touch down is only to point of nose
- Gallop reach is much further
- Angulation, bone lengths, balance, condition – each impacts movement





#### Front construction to suit purpose





- Galloping hound
- Largest & tallest
- Proper shoulder construction to provide resiliency and cushioning on touch down

#### Straight Fronts

- Steep shoulder
- Restricted reach
- Choppy strides
- Neck looks shorter
- Angles more abrupt
- Stress on front assembly



#### **Balanced** angulation



- Smooth ground covering stride
- Good foot timing
- Excellent reach and drive

#### Hindquarters



- Good bend of stifle
- Length, strength, muscling
- Broad, powerful rear quarters
- Hocks low set and straight

## Tail

- Strong, long
- At least to hock
- Low set
- Curved acceptable
- Should not be carried up/over back when moving



## Tail




- Strong
- Acts as rudder in the field

#### Hair/Coat



- Double coat
- Short, harsh
- Wiry beard & eyebrows

### Color



#### **Double Suspension Gallop**





Contraction

#### Extension

- Two suspended phases in one stride
  - Typical sighthound gallop

#### **BALANCE** – Reach & Drive



#### BALANCE Angulation matches front & rear



#### **Running Hound**



- Proper construction = maximum efficiency of movement
- Coursing Hound!

